
# **Unveiling the Versatility of Layer Scribble Stencil Stamp: A Comprehensive Guide**

Prepare to embark on an artistic voyage as we unravel the captivating world of the Layer Scribble Stencil Stamp. This innovative tool invites you to explore a realm of intricate patterns, versatile techniques, and boundless creative applications. Whether you're a seasoned crafter or just starting your creative journey, this comprehensive guide will provide you with all the knowledge and inspiration you need to unleash your artistic potential.

#### **Intricate Patterns: A Canvas for Creativity**


At the heart of the Layer Scribble Stencil Stamp lies an array of mesmerizing patterns, each possessing a unique charm and artistic appeal. From delicate swirls to bold geometric shapes, the stencil offers endless possibilities for personal expression. The intricate details allow for precision stamping, enabling you to create stunning designs with intricate precision and layering.



Acrylic Techniques in Mixed Media: Layer, Scribble, Stencil, Stamp by Jim Harter

★★★★★ 4.5 out of 5
Language : English
File size : 28236 KB
Text-to-Speech : Enabled
Screen Reader : Supported
Enhanced typesetting : Enabled
Print length : 128 pages





### **Adaptable Techniques: Unlocking Artistic Horizons**

The Layer Scribble Stencil Stamp empowers you to experiment with a wide range of techniques, from classic stamping to mixed media masterpieces. Embark on a journey of discovery as you explore the following techniques:

### **Classic Stamping:**

Experience the joy of traditional stamping by applying ink directly to the stencil and imprinting it onto your chosen surface. This technique yields crisp, defined patterns that are perfect for adding a touch of personality to cards, scrapbook pages, and more.

#### **Layered Stamping:**

Unlock the power of layering to create depth and dimension in your designs. Layer multiple stamps together, experimenting with different colors and patterns, to achieve captivating effects that will leave a lasting impression.

#### Mask and Stencil:

Transform your stencil into a mask by covering unwanted areas with masking tape. Apply paint or ink to the exposed portions, creating negative space that adds an intriguing element to your artwork.

#### **Mixed Media Exploration:**

Embrace the boundless possibilities of mixed media by combining the stencil with other art supplies. Experiment with acrylics, watercolors, and collage elements to create unique and captivating pieces that transcend traditional boundaries.

#### **Inspirational Applications: A Universe of Artistic Possibilities**

The Layer Scribble Stencil Stamp invites you to explore a world of creative applications, limited only by your imagination. Dive into the following inspiring ideas:

#### **Paper Crafting:**

Adorn cards, scrapbook pages, and other paper projects with intricate patterns and designs. Use the stamp to create borders, backgrounds, focal points, and more, adding a touch of sophistication to your paper creations.

#### **Fabric Embellishment:**

Transform ordinary fabrics into extraordinary works of art by using the stencil to apply unique patterns and designs. Create custom textiles for clothing, accessories, home decor, and more, injecting a personal touch into every fiber.

#### **Mixed Media Masterpieces:**


Venture into the realm of mixed media and combine the stencil with other techniques and materials to create captivating pieces. Experiment with collage, painting, and drawing to produce artworks that are as unique and expressive as your imagination.

The Layer Scribble Stencil Stamp is an invitation to unleash your creativity and embark on an artistic adventure. Its intricate patterns, adaptable techniques, and inspiring applications offer a world of possibilities for paper, fabric, mixed media, and beyond. Whether you're a seasoned crafter or just starting your creative journey, this versatile tool empowers you to explore, experiment, and create masterpieces that will leave a lasting impression. So, gather your supplies, embrace the boundless possibilities of the Layer Scribble Stencil Stamp, and let your imagination soar.

Acrylic Techniques in Mixed Media: Layer, Scribble,


Stencil, Stamp by Jim Harter

★ ★ ★ ★ ★ 4.5 out of 5
Language : English
File size : 28236 KB




Text-to-Speech : Enabled
Screen Reader : Supported
Enhanced typesetting : Enabled
Print length : 128 pages





## We Were 12 At 12:12 On 12/12/12: Adventure Travel Tales

On December 12, 2012, at exactly 12:12 pm, a group of 12 individuals embarked on a unique travel journey. They had planned this trip for months, and they were...



# Unveiling Adventure and Ecotourism in Edward James' Surrealist Garden: Las Pozas Xilitla

Nestled amidst the lush greenery of the Huasteca Potosina region in Mexico, Las Pozas Xilitla is an otherworldly paradise that harmoniously blends art....